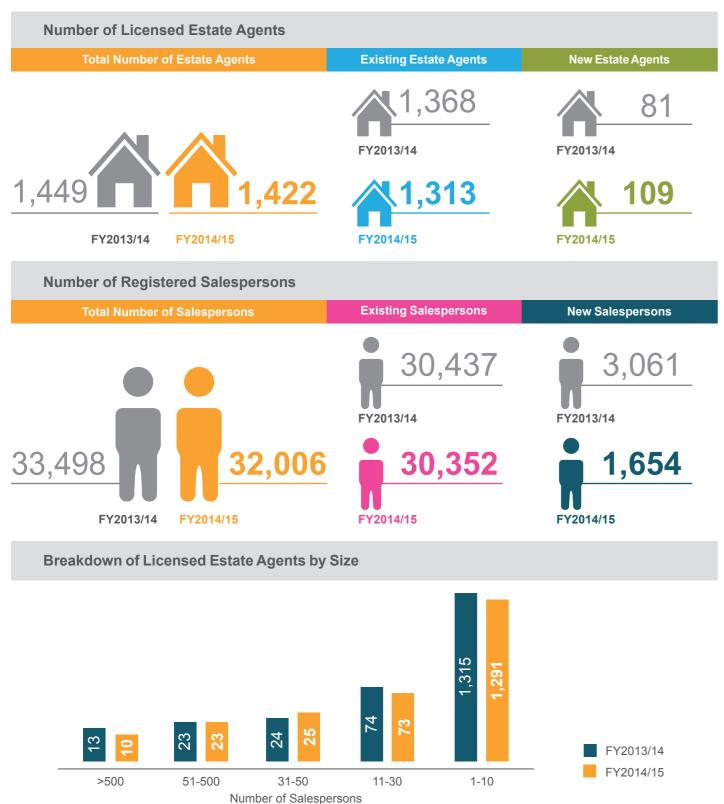
## Statistical Overview

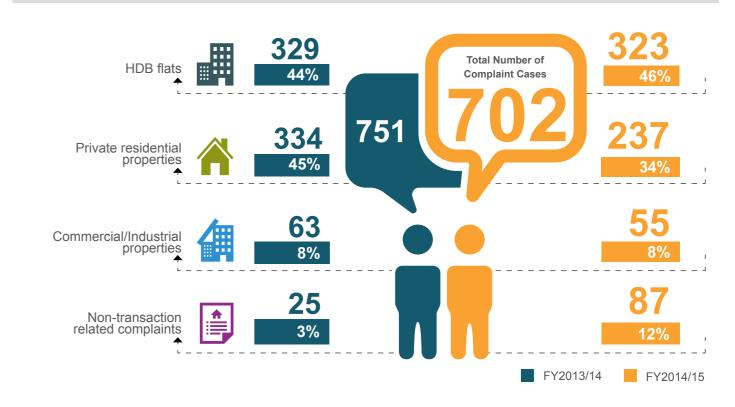
FY2014/15 (1 April 2014 to 31 March 2015)

### **LICENSING & REGISTRATION**

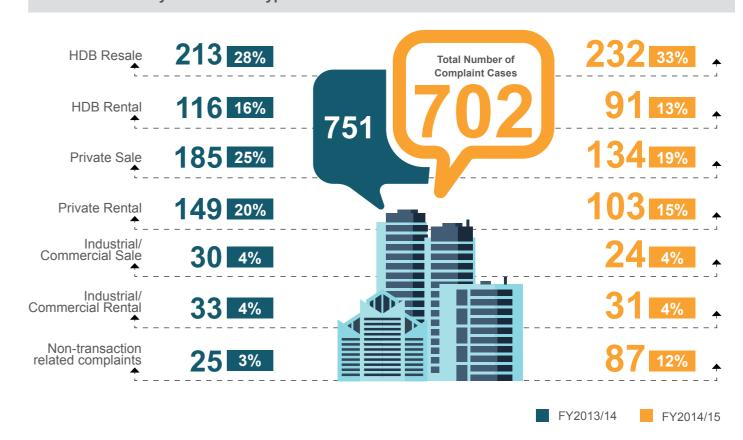


#### **COMPLAINT MANAGEMENT**

## **Breakdown by Property Type**



## **Breakdown by Transaction Type**



CEA Annual Report 2014/15 \_ 42

CEA Annual Report 2014/15 \_ 43

# Statistical Overview

FY2014/15 (1 April 2014 to 31 March 2015)

## **COMPLAINT MANAGEMENT**

**Nature of Complaints** 

Nature of Complaints	Number of Complaints	
Nature or complaints	FY2013/14	FY2014/15
Advertisement/flyer (e.g. misleading/missing information/improper distribution of flyers)	318 (42%)	305 (43%)
Unprofessional/poor service (e.g. wrong advice/not punctual/not following proper procedures)	183 (24%)	161 (23%)
Misconduct (e.g. use of threatening words/harassment/misrepresentation)	129 (17%)	121 (17%)
Not acting in client's interest (e.g. conflict of interest/refusing to co-broke/failing to convey offer)	33 (4%)	33 (5%)
Unregistered salesperson/unlicensed estate agent	36 (5%)	46 (7%)
Dual representation	6 (1%)	4 (<1%)
Fraud	1 (<1%)	2 (<1%)
Moneylending	12 (2%)	2 (<1%)
Handling transaction monies	15 (2%)	12 (2%)
Others (e.g. recruitments/seminars)	18 (2%)	16 (2%)
Total	751	702

## **COMPLAINT MANAGEMENT**

**Categories of Concluded Complaints** 

	Investigation Outcome	Number of Complaints	
Categories		FY2013/14	FY2014/15
Resolved by estate agents	Complaints resolved by estate agents	23	13
Substantiated	Letter of Advice/Warning served on salespersons and estate agents	363	166
	Letter of Advice issued on salespersons by estate agents for less serious advertisement complaints	127	127
	Disciplinary action	15	18
	Prosecution	5	20
Unsubstantiated	Insufficient evidence to substantiate claim	92	72
	Assessed by CEA that there was no wrongdoing by the salesperson	119	95
	Baseless/frivolous complaints	4	0
Referred to other bodies/	Small Claims Tribunals	0	0
Government agencies	Police (for investigation)	9	8
No further action	After investigation, established that the cases were not under CEA's purview (e.g. landlord and tenant issues)	66	81
Total		823	600

CEA Annual Report 2014/15 \_ 45

CEA Annual Report 2014/15 \_ 45

# Statistical Overview

FY2014/15 (1 April 2014 to 31 March 2015)

## **COMPLAINT MANAGEMENT AND COMPLIANCE CHECKS**

**Number of Proactive Checks & Compliance Activities** 

Туре	FY2013/14	FY2014/15
Advertisement, media & internet scan	77	56
Field surveillance (e.g. at seminars, property exhibitions, property launches)	36	29
Inspections on estate agents	22	22

## **Actions Taken (Inclusive of Complaint Cases and Compliance Checks)**

Actions Taken	Number of Cases		
Actions laken	FY2013/14	FY2014/15	
Letter of Advice (LOA)/Warning (LOW)	644 LOAs/LOWs issued to estate agents/salespersons (arising from 458 cases)	224 LOAs/LOWs issued to estate agents/salespersons (arising from 191 cases)	
Court proposition	19 cases filed	12 cases filed	
Court prosecution	13 cases concluded	17 cases concluded	
Disciplinary action	17 cases filed	18 cases filed	
Disciplinary action	7 cases concluded	20 cases concluded	
Composition Fines	32 notices issued	15 notices issued	
Composition Fines	28 notices compounded	12 notices compounded	

#### **Dispute Resolution: Mediation and Arbitration Cases**

In FY2014, 17 cases have gone to mediation under the Dispute Resolution Scheme.

Consumers Association of Singapore 12 13  Singapore Institute of Surveyors & Valuers 5 2	Approved Mediation Centres	FY2014/15
Singapore Institute of Surveyors & Valuers 5	Consumers Association of Singapore	13
anigapore institute of our veyors a valuers	Singapore Institute of Surveyors & Value	2
Singapore Mediation Centre 1 2	Singapore Mediation Centre	2

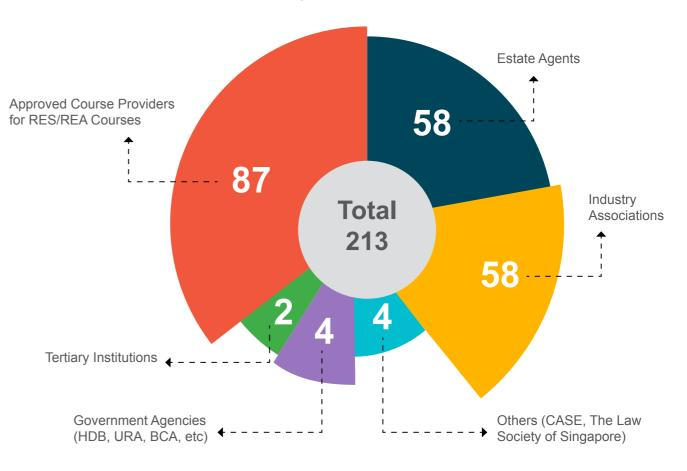
Approved Arbitration Centres	FY2013/14	FY2014/15
Singapore Institute of Arbitrators	0	0
Singapore Institute of Surveyors & Valuers	0	0

## **INDUSTRY DEVELOPMENT**

**Number of Industry Engagement Activities** 

Platforms	Number of Activities	
	FY2013/14	FY2014/15
KEO briefings	12	10
Salespersons focus group discussions	2	5
Industry association dialogues	1	3

## Number of Core CPD Courses Approved by CEA



CEA Annual Report 2014/15 \_ 46 CEA Annual Report 2014/15 \_ 47